

Contact Information: Rebecca Cisco, Information Strategy Dir. + Public Information Officer, 217.524.1219 **Online Resources:** illinois.gov/dceo | illinois.gov/ides

STATE WORKFORCE INNOVATIONS



WORKSHARE IL

WorkShare IL is a short-term compensation program providing employers with an alternative to layoffs. The employer can reduce the number of hours an employee works during temporary periods of slow business while the employee is able to keep their job and supplement reduced wages with unemployment benefits. ides.illinois.gov/employer-resources/workshare-il.html



GET HIRED ILLINOIS

Get Hired Illinois is a real-time one-stop-shop website to help connect jobseekers with hiring employers. The site features virtual job fairs, no-cost virtual training and includes IllinoisJobLink.com, the state's largest job search engine for workers and employers. gethired.illinois.gov/



EQUITY GRANT + TIGER TEAMS

IDES is leveraging a USDOL equity grant to fund four major equity projects. The Department is refining UI service delivery systems, processes and communications for more equitable access and experience. Illinois is using additional federal resources through Tiger Team engagements intended to assist with fraud prevention and detection, benefit timeliness and claims management and equitable access to UI services.

LABOR MARKET INFORMATION

LABOR FORCE DATA (Age 16 & older)

Year-over-Year Change

(QCEW Q4 2021 - Q4 2022)

in Total Wages

Source: USDOL - BLS

Year-over-Year Change in Job Growth (APR 2022-2023)	1.9% Illinois	2.1% National
Annual Average Unemployment Rate	4.6% Illinois	3.6% National
	6,473,000	
Annual Average Labor Force	6,473	3,000

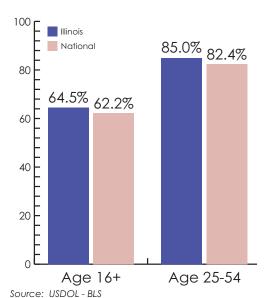
-0.3%

Illinois

0.6%

National

ANNUAL LABOR FORCE PARTICIPATION RATE



WORKFORCE INFORMATION

ILLINOIS DEPARTMENT OF COMMERCE AND ECONOMIC OPPORTUNITY

Programs within Agency

Illinois Department of Commerce and Economic Opportunity

- Community Assistance
- Rapid Response
- Trade Adjustment Assistance
- WIOA A, DW, & Y

Illinois Department of Employment Security

- UI
- WP
- MSFW + State Monitor Advocate
- RESEA Program
- Jobs for Veterans State Grant Program

WIOA Core Programs: Administering Agencies


- Illinois Department of Commerce and Economic Opportunity – WIOA (A, DW, Y) programs
- Illinois Community College Board AE programs
- Illinois Department of Employment Security WP programs
- Illinois Department of Human Services VR programs

NUMBER OF WORKFORCE AMERICAN JOB DEVELOPMENT REGIONS CENTERS

Comprehensive Centers

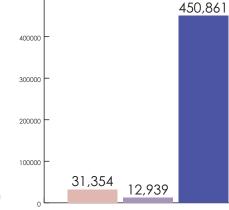
Affiliate Centers

PARTICIPANTS SERVED BY ILLINOIS' WORKFORCE SERVICES





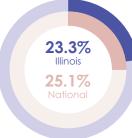
NASWA 2023 State of the Workforce • NASWA.org



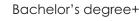
EDUCATION LEVELS (Age 25 & older)

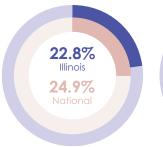
Less than high school High school

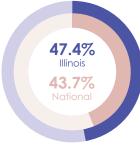




Some college/ Associate degree







Source: CPS 2022 ANNUAL AVERAGES

KEY INDUSTRIES

(Top 3 industries for average annual job growth at the super sector level)







Source: APR 2022 - APR 2023, NOT SEASONALLY ADJUSTED

UNEMPLOYMENT DATA

Duration Rate (Q4 CY22)

The average number of weeks people receive unemployment insurance.

15.0 weeks

14.2 weeks

Exhaustion Rate

The percentage of individuals receiving unemployment benefits who use all the eligible weeks without finding new employment.



Source: ETA USDOL (2022)

Societ. Elit osbe